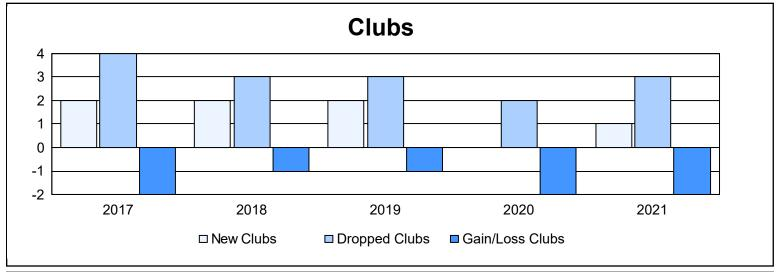
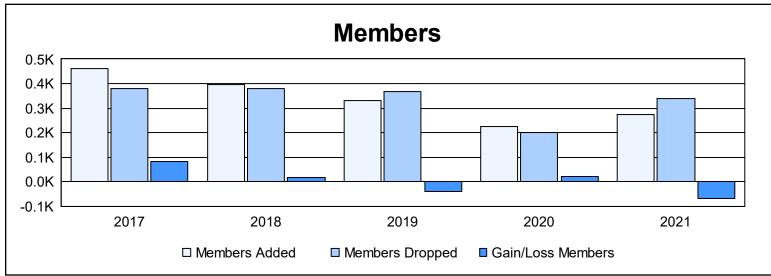
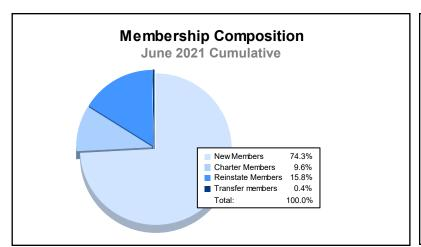
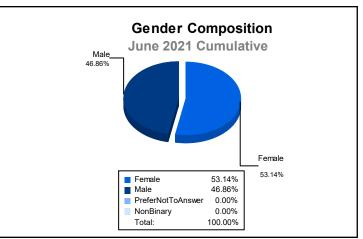
District 301D1 As of June 2021 Cumulative

Year	New Clubs	Dropped Clubs	Gain/ Loss Clubs	New Members	Charter Members	Reinstate Members	Transfer Members	Total Member Added	Total Members Dropped	Gain/ Loss Members
2016-2017	2	4	-2	367	56	30	10	463	379	84
2017-2018	2	3	-1	308	66	16	7	397	381	16
2018-2019	2	3	-1	247	54	21	7	329	367	-38
2019-2020	0	2	-2	199	4	18	2	223	202	21
2020-2021	1	3	-2	202	26	43	1	272	341	-69
Average	1	3	-2	265	41	26	5	337	334	3









MBR0065 Page 2 of 2 5/10/2022 2:54:07AM